# Prevention and Control of Emerging Infections

Mediadora C Saniel, MD, MBA-H Infectious Disease Practice and Innovations The Medical City

# Prevention and Control of Emerging Infections

- Background
- Drivers of emergence and spread
- Snapshots of recent epidemics: lessons on prevention/control
- Challenges

Are We Making Progress to Eliminate Infectious Microbes?

## Antimicrobials

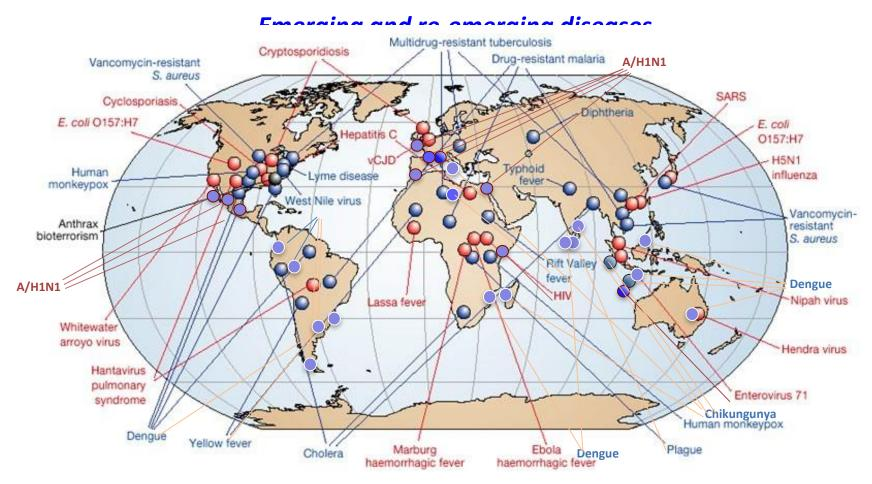
- Control symptoms
- Destroy organisms
- Eradicate diseases

# We've prematurely claimed victory before ...

"It's time to close the book on infectious diseases, declare the war against pestilence won, and shift national resources to such chronic problems as cancer and heart disease." – Surgeon General William H. Stewart

Sources: World Health Organization. WHO Report on Global Surveillance of Epidemic-prone Infectious Disease. Geneva: WHO, 2003. Emerging Crisis in Infectious Diseases: Challenges for the 21<sup>st</sup> Century. The Pfizer Journal. 2004;5:2.

# The Global Threat of Infectious Diseases

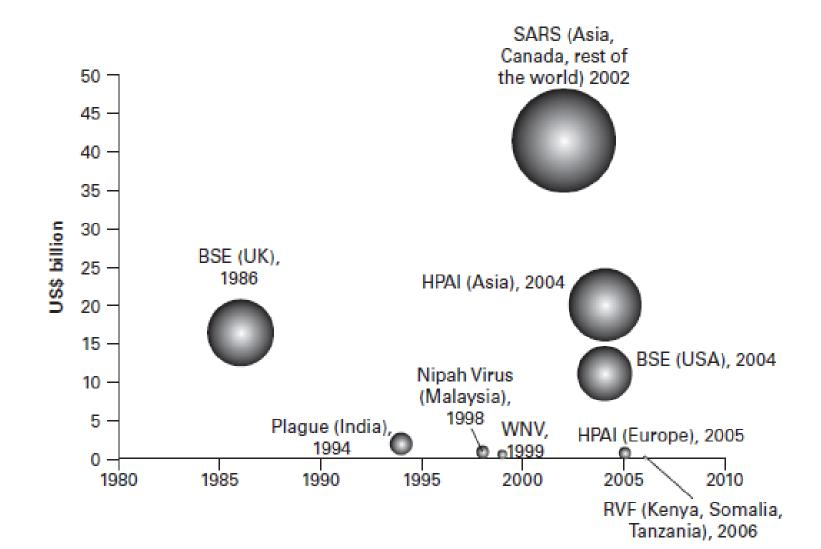


Emerging diseases
 Re-emerging diseases

# WHAT do they have in common?

- Majority (60%) caused by zoonotic pathogens
  - 72% originated in wildlife
- Vector-borne diseases 23%
- Many originated from Asia
- Problematic diagnoses and treatment
- Correlated w/ socio-economic, environmental and ecological factors
- Major economic impact

# Estimated cost of emerging zoonotic infections (1986-2006)



# Estimated cost of emerging zoonotic infections (1986-2006)

- A World Bank study in 2012 estimated that the economic losses from six major outbreaks (Nipah virus, West Nile fever, SARS, highly pathogenic avian influenza, BSE and Rift Valley fever) of highly fatal zoonoses between 1997 and 2009 amounted to at least US\$80 billion.
- If these outbreaks had been prevented, the benefits of the avoided losses would have averaged \$6.7 billion per year.
- Fortunately none of these outbreaks developed into a pandemic

# Pandemics are a prime global catastrophic threat

- Severe influenza pandemic
- ~ 71 M human fatalities
- Potential losses \$ 3 trillion (4.8% global GDP)

#### ANALYSIS

### Prevention is better than cure for emerging infectious diseases

Emerging infectious diseases have the potential to cause considerable morbidity, mortality, and economic damage. David Heymann and Osman Dar explain why we need to shift the emphasis from responding to emerging infections once detected to preventing them from occurring in the first place

populations from a non-human primate; or staphylococcal and mycobacterial species. existing infections that are becoming more com-Dengue fever, and chikungunya.3

are a matter for tropical disease specialists, but they are important to doctors and policy makers, vets, farmers, traders, and economics globally. Although some emerging infections are specific in tropical areas, such as Ebola and Marburg haemorrhagic fevers, infections that emerge there can A review of emerging infectious diseases in the Giobai response when disease strikes spread to other parts of the world, as seen with HIV. There are also many examples of diseases

menying infectious diseases (emerging originating in non-tropical settings, including infections) have caused tens of billions severe acute respiratory syndrome (SAIS), influof dollars' worth of damage in the past energy (H5N1), variant Creutz felds Jakob disease/ 20 years and the costs are continuing to bovine spongtform encephalopathy (BSE), and rise.11 Emerging inflections can be new foodborne Escherichia coll 0157 infections.13 infections, such as HIV (when first discovered), Another problem is infections that have emerged which is thought to have emerged in human in new forms-for example, multidrug resistant

Over the past decades there has been increasmon or spreading in geographically new areas ing recognition that theway we deal with infecas a result of changes in the micro-organisms or tious disease is often reactive and too late. New changing climate and include West Nile fever, diseases are often identified only after they have transferred to humans and sometimes many Many people assume that emerging infections years after the breach in the species barrier." In this article we describe how doctors and other professions are beginning to work together to stop emerging infections earlier.

#### How do infectious diseases emerge?

past 60 years suggests that just under two thirds Countries that are members of the World Health were transmitted from animals, with just over Organization are legally required to report to WHO



recent emerging infection, Middle East respiratory syndrome coronavirus (MERS-CoV), which was first reported in 2012, may be associated with dromedary camels.' Globalisation and foreign travel have resulted in new convergences of people, animals, and the environment and have altered ecosystems, providing some microbes with the opportunity to breach species barriers (box). Humans have infringed on animal habitats and international trade has lengthened supply chains," but one of the most important changes is the increased human demand for meat and animal products and consequent increase in animal husbandry, which is thought to be one stantificant cause of the increased emergence of novel influence virus simins in Asia,\* 10

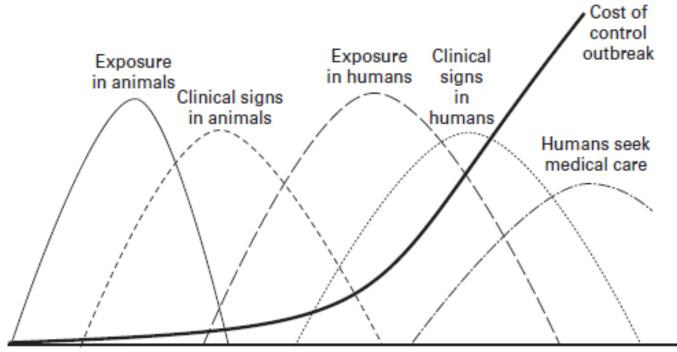
#### KEY MESSAGES

- Most emerging infectious diseases occur where animals meet humans The world's increased demand for meat has been one cause of disrupted ecosystems and increased the potential for emerging Infections Since 2005 there has been a change of
- emphasis from control to prevention or minimisation at the source, but more must be done to show its cost effectiveness. One Health brings together researchers and workers from health, agriculture, environment, and commerce to tackle the
- problem from all angles
- It is hoped that this approach will improve human health and reduce economic costs by preventing emerging infections at their
- STORTE



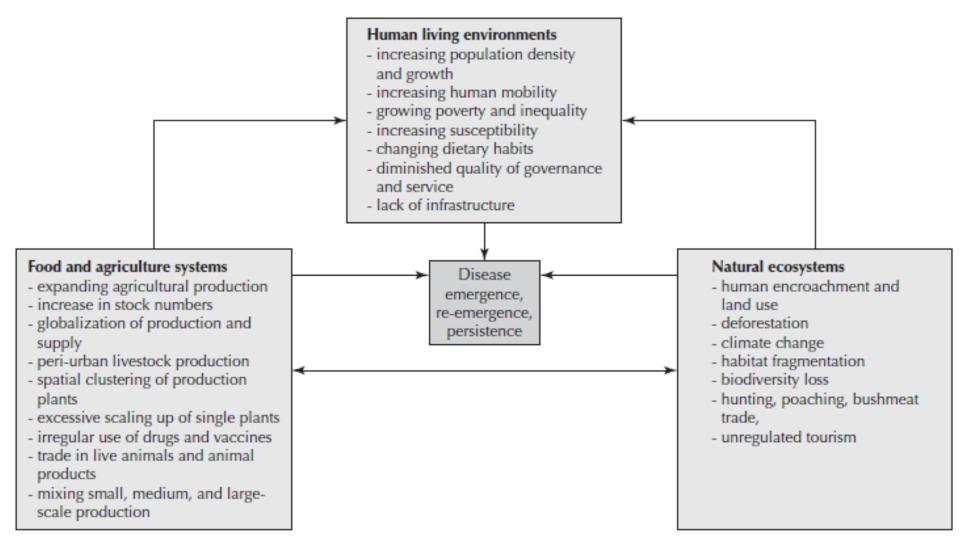
Disinfecting a duck enclosure in China in a bid to prevent the spread of bird flu

## Early Control of Zoonotic Disease Is Both Costeffective and Prevents Human Disease



Source: Adapted from IOM (2009).

## **Interplay of Three Health Domains**



Source: Adapted from Institutes of Medicine 2009.

# COMPLEX INTERRELATIONSHIPS between

- Human and Animal hosts
- Microorganism
- Environmental factors that affect exposure and transmission

# Interaction Among Humans, Animals and the Environment

Factor (Cause)	Change (Effect)
Human populations are growing and expanding into new geographic areas.	As a result, more people live in close contact with wild and domestic animals. Close contact provides more opportunities for diseases to pass between animals and people.
The earth has experienced changes in climate and land use, such as deforestation and intensive farming practices.	Disruptions in environmental conditions and habitats provide new opportunities for diseases to pass to animals.
International travel and trade have increased.	As a result, diseases can spread quickly across the globe.



The global aviation network

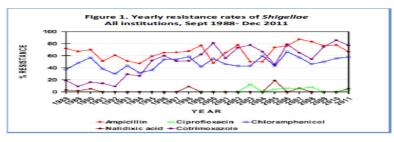
Hufnagel L et al. Proc Natl Acad Sci USA 2004

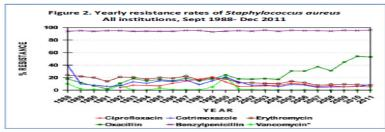
Growth in world population and international tourist travel

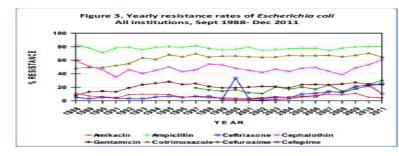
Year	World Population (in millions)	Int'l Tourist Arrivals (in millions)
1950	2,557	25.3
1985	4,852	329
1995	5,694	550
2007	6,600	898
2012	<b>7,018</b> Adapted from: Chen LH & I	1,035
Change		-32 and <mark>4n v.t. o</mark> rg

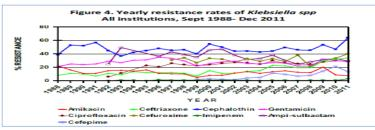
# The Antibiotic Resistance Surveillance Program (ARSP)

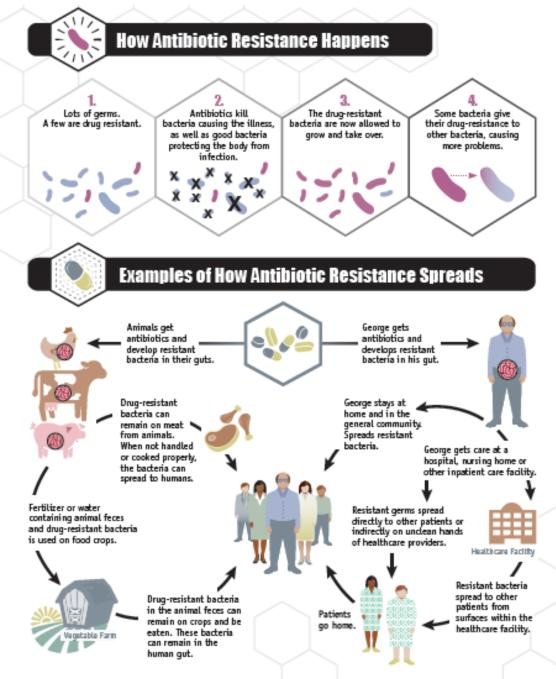
- Very alarming rates of resistance among various pathogens
  - Escherichia coli
  - Klebsiella spp.
  - Pseudomonas aeruginosa
  - Acinetobacter spp.
  - Streptococcus pneumoniae
  - Staphylococcus aureus
  - Neisseria gonorrheae











Simply using antibiotics creates resistance. These drugs should only be used to treat infections.

### Four Core Actions to Prevent Antibiotic Resistance

### PREVENTING INFECTIONS, PREVENTING THE SPREAD OF RESISTANCE

Avoiding infections in the first place reduces the amount of antibiotics that have to be used and reduces the likelihood that resistance will develop during therapy. There are many ways that drug-resistant infections can be prevented: immunization, safe food preparation, handwashing, and using antibiotics as directed and only when necessary. In addition, preventing infections also prevents the spread of resistant bacteria.

### TRACKING

CDC gathers data on antibiotic-resistant infections, causes of infections and whether there are particular reasons (risk factors) that caused some people to get a resistant infection. With that information, experts can develop specific strategies to prevent those infections and prevent the resistant bacteria from spreading.

### IMPROVING/ANTIBIOTIC PRESCRIBING/STEWARDSHIP

Perhaps the single most important action needed to greatly slow down the development and spread of antibiotic-resistant infections is to change the way antibiotics are used. Up to half of antibiotic use in humans and much of antibiotic use in animals is unnecessary and inappropriate and makes everyone less safe. Stopping even some of the inappropriate and unnecessary use of antibiotics in people and animals would help greatly in slowing down the spread of resistant bacteria. This commitment to always use antibiotics appropriately and safely—only when they are needed to treat disease, and to choose the right antibiotics and to administer them in the right way in every case—is known as antibiotic stewardship.

### DEVELOPING NEW DRUGS AND DIAGNOSTIC TESTS



Because antibiotic resistance occurs as part of a natural process in which bacteria evolve, it can be slowed but not stopped. Therefore, we will always need new antibiotics to keep up with resistant bacteria as well as new diagnostic tests to track the development of resistance.

# WHO Six-Point Policy Package to Combat AMR



During the 62<sup>nd</sup> WHO regional Committee Meeting in October 2011, the Philippines committed to implementing the six-point policy agenda to combat AMR

### **Policy Areas**

- (1) Committing to develop a master plan to combat antimicrobial resistance
- (2) Strengthening surveillance and laboratory capacity
- (3) Ensuring uninterrupted access to essential medicines of assured quality
- (4) Promoting rational use of medicines in patient care and animal husbandry
- (5) Enhancing infection prevention and control

(6) Fostering innovations and research to develop new tools and drugs



MALACAÑAN PALACE MANILA

BY THE PRESIDENT OF THE PHILIPPINES

#### ADMINISTRATIVE ORDER NO. 42

#### CREATING AN INTER-AGENCY COMMITTEE FOR THE FORMULATION AND IMPLEMENTATION OF A NATIONAL PLAN TO COMBAT ANTIMICROBIAL RESISTANCE IN THE PHILIPPINES

WHEREAS, antimicrobial resistance (AMR) has been identified by the World Health Organization (WHO) and the World Organization on Animal Health, as well as other policy-makers, scientists, professionals, and civil society groups, as a global threat to humankind and animal health because it reduces the effectiveness of antimicrobial medicines;

WHEREAS, AMR has serious health and economic consequences, such as increased mortality, prolonged illness, increased cost of health care, and adverse impact on trade and foreign affairs;

WHEREAS, there is a need to ensure efficient government response to control AMR through the formulation, adoption, and implementation of a comprehensive national plan that would integrate, coordinate, and develop sustainable and collaborative systems and mechanisms to combat AMR in the Philippines;

WHEREAS, the creation of an inter-agency committee to formulate and implement the plan can rationalize, harmonize, streamline, integrate, and unify the efforts of government agencies to address the AMR problem; and

**WHEREAS**, the Philippines has committed to the WHO Six-Point Health Policy Agenda as a response to the efforts to control and prevent AMR.

**NOW, THEREFORE, I, BENIGNO S. AQUINO III,** President of the Philippines, by virtue of the powers vested in me by law, do hereby order:

SECTION 1. Creation and Composition. The Inter-Agency Committee (hereinafter referred to as the Committee) is hereby created, to be composed of representatives from the following:

Co-Chairs: Department of Health (DOH) Department of Agriculture (DA)

Members : Department of Science and Technology (DOST) Department of the Interior and Local Government (DILG) Department of Trade and Industry (DTI)

DOH shall provide secretariat support to the Committee.



THE PRESIDENT OF THE PHILIPPINES

Administrative Order no **42 s. 2014** was signed by HE **President Benigno** Aquino in April 2014 mandating the creation of a duly constituted body (Interagency **Committee on AMR**) that will formulate and oversee the implementation of a comprehensive national AMR plan.



# National Antimicrobial Stewardship (AMS) Program



- aimed at ensuring rational prescribing, dispensing and use of antimicrobials in the country



## **EBOLA RESPONSE ROAD MAP - WHO**

Goal: Stop Ebola transmission in affected countries within 6-9 months and prevent international spread.

• The roadmap will assist governments and partners in the revision and resourcing of country-specific operational plans for Ebola response, and the coordination of international support for their full implementation.

### **Objectives:**

- to achieve full geographic coverage with complementary Ebola response activities in countries with widespread and intense transmission
- to ensure emergency and immediate application of comprehensive Ebola response interventions in countries with an initial case(s) or with localized transmission
- to strengthen preparedness of all countries to rapidly detect and respond to an Ebola exposure, especially those sharing land borders with an intense transmission area and those with international transportation hubs.

# Key interventions to stop EVD transmission

- 1. Early isolation of patients to prevent transmission at home and in the community
  - In addition to isolation, Ebola treatment centres provide safe care and psychosocial support and contribute to surveillance through identification of contacts
- Early detection of new Ebola cases through close monitoring of contacts and isolation of contacts when they show symptoms
- Safe burials: to reduce transmission through contact with dead bodies, whether during preparation of the body for burial or during the funeral ceremony

Laboratory diagnostic and social mobilization are critical to support the above mentioned interventions





Republic of the Philippines Department of Health OFFICE OF THE SECRETARY

August 26, 2014

#### DEPARTMENT MEMORANDUM No. 2014 - 0257

- FOR: DOH Bureaus, Services, Centers for Health Development (CHDs), Hospitals, the Research Institute for Tropical Medicine and Attached Agencies, All Services, Units and Teams, Designated to Work for the Prevention and Control of the Ebola Virus Disease and All Others Concerned
- SUBJECT: Interim Guidelines on Prevention and Control of Ebola Virus Disease

Enrique T. Ona, MD, FPCS, FACS Secretary of Health

# **DOH MEMORANDA**

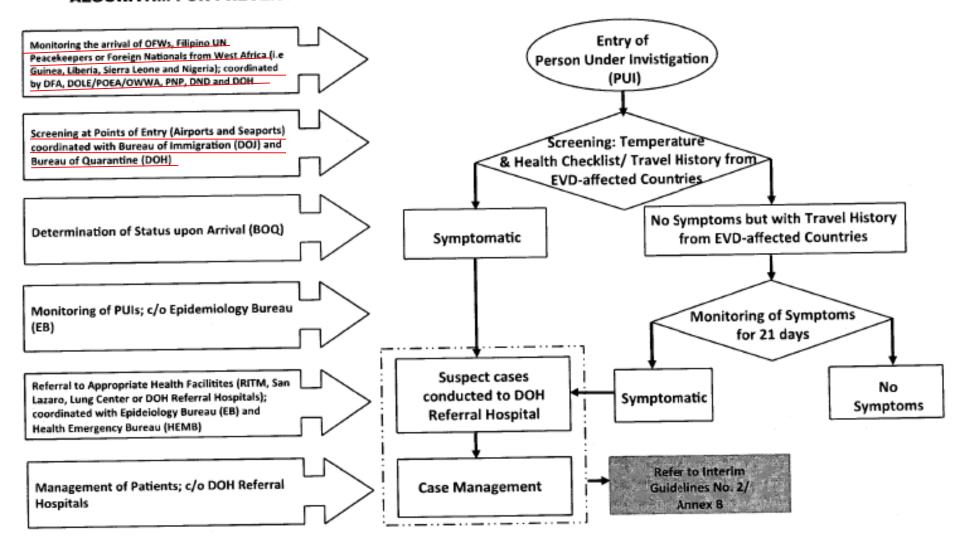
- Department Memorandum No. 2014 0257
  - Interim Guidelines on Prevention and Control of Ebola Virus Disease
- Department Memorandum No. 2014 0291
  - Interim Guidelines for Ensuring the Health Security of Overseas Filipino Workers in West African Countries and of Filipino UN Peacekeepers in Liberia against Ebola Virus Disease.

# INTERIM GUIDELINES FOR PREVENTION AND CONTROL OF EBOLA VIRUS DISEASE

- Inter-Agency Coordination on Prevention or Minimization of Entry and Spread of EBOLA Virus
- Procedures for Isolation, Case Management and Infection Control for EVD
- EBOLA Virus Disease Surveillance and Reporting

#### ANNEX A

### ALGORITHM FOR PREVENTION OR MINIMIZATION OF ENTRY AND SPREAD OF EBOLA VIRUS DISEASE



# HOW EFFECTIVE IS EXIT vs ENTRY SCREENING OF TRAVELLERS AT COMMERCIAL AIRPORTS?

### Articles

### Assessment of the potential for international dissemination $\rightarrow \mathcal{W}$ of Ebola virus via commercial air travel during the 2014 west African outbreak

Isaac I Bogoch, Maria I Creatore, Martin S Cetron, John S Brownstein, Nicki Pesik, Jennifer Miniota, Theresa Tam, Wei Hu, Adriano Nicolucci, Saad Ahmed, James W Yoon, Isha Berry, Simon Hay, Aranka Anema, Andrew J Tatem, Derek MacFadden, Matthew German, Kamran Khan

#### Summary

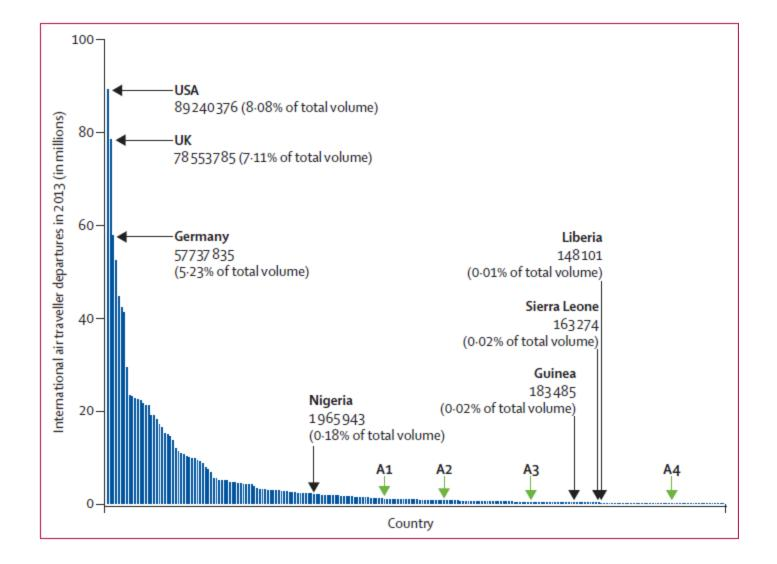
**Background** The WHO declared the 2014 west African Ebola epidemic a public health emergency of international concern in view of its potential for further international spread. Decision makers worldwide are in need of empirical data to inform and implement emergency response measures. Our aim was to assess the potential for Ebola virus to spread across international borders via commercial air travel and assess the relative efficiency of exit versus entry screening of travellers at commercial airports.

**Methods** We analysed International Air Transport Association data for worldwide flight schedules between Sept 1, 2014, and Dec 31, 2014, and historic traveller flight itinerary data from 2013 to describe expected global population movements via commercial air travel out of Guinea, Liberia, and Sierra Leone. Coupled with Ebola virus surveillance data, we modelled the expected number of internationally exported Ebola virus infections, the potential effect of air travel restrictions, and the efficiency of airport-based traveller screening at international ports of entry and exit. We deemed individuals initiating travel from any domestic or international airport within these three countries to have possible exposure to Ebola virus. We deemed all other travellers to have no significant risk of exposure to Ebola virus.

Published Online October 21, 2014 http://dx.doi.org/10.1016/ S0140-6736(14)61828-6

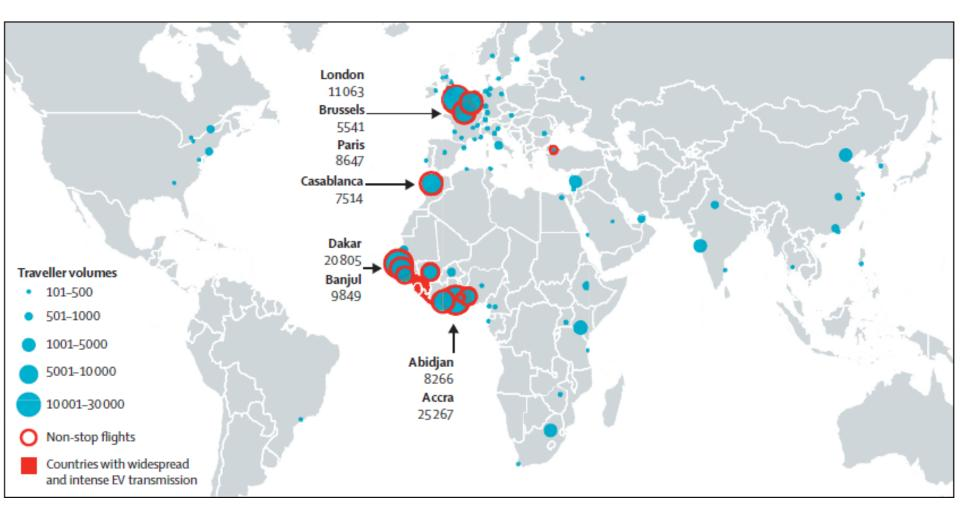
See Online/Comment http://dx.doi.org/10.1016/ S0140-6736(14)61895-X

Department of Medicine, Division of Infectious Diseases, University of Toronto, Toronto, ON, Canada (11 Bogoch MD, D MacFadden MD, K Khan MD); Divisions of Internal Medicine and Infectious Diseases, University Health Network, Toronto, ON, Canada (11 Bogoch); Centre for Research



### Global volume of international air traveller departures by country, 2013

Countries are shown in decreasing order of air traffic volume. Countries sharing a land border with Guinea, Liberia, and Sierra Leone are shown by green arrows. A1=Senegal (1 022 058; 0.09% of total volume). A2=Côte d'Ivoire (663 438; 0.06% of total volume), A3=Mali (325 983; 0.03% of total volume). A4=Guinea-Bissau (45 702; <0.01% of total volume).



Final traveler destinations, passenger volumes \* and scheduled non-stop flights<sup>+</sup> departing Guinea, Liberia, an d Sierra Leone.

\*From Sept 1, 2013, to Dec 31, 2013. †From Sept 1, 2014, to Dec 31, 2014.

# Assessment of the potential for international dissemination $\Im$ $\Re$ of Ebola virus via commercial air travel during the 2014 west African outbreak

Isaac I Bogoch, Maria I Creatore, Martin S Cetron, John S Brownstein, Nicki Pesik, Jennifer Miniota, Theresa Tam, Wei Hu, Adriano Nicolucci, Saad Ahmed, James W Yoon, Isha Berry, Simon Hay, Aranka Anema, Andrew J Tatem, Derek MacFadden, Matthew German, Kamran Khan

- **Objective:** To assess the potential for EBOLA to spread across int'l borders via commercial travel
- Methods: Modelling based on IATA flight sked data (Sept-Dec 2014) and flight itinerary data from 2013
- Assumption: Travelers initiating travel from Liberia, Guinea, Sierra leone have possible exposure
- Findings: Exit screening of travelers at airports in these 3 countries would be the most efficient frontier at which to assess the health status of travelers at risk of exposure
- Analyses could assist countries in making decisions that balance theirs risks from importing Ebola vs potential harms to affected countries by disrupting int'l travel and trade

#### ANNEX A-1

### ACTIVITIES FOR PREVENTION OR MINIMIZATION OF ENTRY AND SPREAD OF EBOLA VIRUS DISEASE

0750	ACTIVITY
STEP           1. Monitoring of Arrival of OFWs, Filipino UN Peacekeepers or Foreign Nationals from West Africa (i.e Guinea, Liberia, Sierra Leone & Nigeria)	<ul> <li>Foreign Service Posts(FSPs) and Labor Attachés instruct recruitment agencies to advise OFWs and their employers about Philippine government's recommendation of repatriation or mandatory evacuation in Guinea, Liberia and Sierra Leone</li> <li>Names, flight and travel details and contact information of OFWs forwarded by recruitment agencies to DOLE/POEA, DFA and DOH; info forwarded to Bureau of Quarantine(BOQ) for monitoring of arrivals and to the Epidemiology Bureau (EB) for monitoring of asymptomatic individuals</li> <li>Those who may have fever, headache, intense weakness, joint and muscle pains &amp; sore throat should seek clearance with local health authorities from country of origin before being allowed to embark as part of the country's exit screening protocol</li> </ul>
2. <u>Screening at Points</u> of Entry (Airports and <u>Seaports)</u>	<ul> <li>Distribute the Health Checklist to passengers from all incoming flights to the Philippines.</li> <li>Provide passengers from affected areas with a notification card to facilitate consultation and laboratory testing should they manifest any symptom during their 21-day monitoring period (c/o EB-DOH)</li> <li>Coordinate with and provide feedback to DOLE/POEA on verifying arrivals of repatriated OFWs</li> <li>Coordinate with PNP/AFP regarding arrival of Filipino U.N. Peacekeepers</li> <li>BI to screen for recent travel history from EVD-affected countries of non-repatriated OFWs &amp;foreign nationals&amp;coordinate with BOQ</li> </ul>
<ol> <li>Determination of Status upon Arrival</li> </ol>	<ul> <li>Determine the health status of returning Filipinos upon arrival (i.e. presence of fever and other symptoms) and refer symptomatic cases to the appropriate health facilities for clinical care (RITM, San Lazaro, Lung Center)</li> </ul>
4. Monitoring of PUIs	<ul> <li>After screening by BOQ, asymptomatic individuals will be closely monitored daily for occurrence of fever &amp;other Ebola symptoms by Epidemiology Bureau (EB) &amp;Regional Epidemiology Surveillance Units (RESUs) up to 21 days from potential exposure or arrival in the Philippines(Refer to Interim Guidelines No. 3: Ebola Virus Disease Surveillance and Reporting)</li> <li>Once an individual is found to be symptomatic during the 21-day monitoring period, EB will coordinatewith the RESU, Health Emergency and Management Bureau (HEMB) and HEMB Regional Coordinators from the DOH Regional Offices(DOH ROs) and health officials of LGUs to facilitate pick up of patients and conduction to DOH SARS Referral Hospitals (based on DOH AO No. 45 s. 2003: Designation of the DOH Hospitals as SARS REFERRAL HOSPITALS)</li> </ul>
<ol> <li>Referral to Appropriate Health Facilities</li> </ol>	<ul> <li>For arrivals at the Ninoy Aquino International Airport (NAIA), symptomatic cases will be conducted by ambulance to the Research Institute for Tropical Medicine (RITM); other DOH referral facilities in Metro Manila are San Lazaro Hospital and Lung Center of the Philippines: refer to Annex B-1 for DOH SARS Referral Hospitals</li> </ul>
6. Management of Patients	<ul> <li>Refer to Interim Guidelines No. 2 and Annex B: Procedures for Isolation, Case Management and Infection Control for Ebola Virus Disease</li> </ul>

# **TO QUARANTINE OR NOT**

- Philippine OFWs
  - 200 Liberia
  - 511 Guinea
  - 1044 Sierra Leone

145 UN Peacekeepers in Liberia



### Interim U.S. Guidance for Monitoring and Movement of Persons with Potential Ebola Virus Exposure

#### Updated: October 29, 2014

The world is facing the biggest and most complex <u>Ebola</u> outbreak in history. On August 8, 2014, the Ebola outbreak in West Africa was declared by the <u>World Health Organization (WHO) to be a Public Health</u> <u>Emergency of International Concern (PHEIC)</u> because it was determined to be an 'extraordinary event' with public health risks to other countries. The possible consequences of further international spread are particularly serious considering the following factors:

- 1. the virulence (ability to cause serious disease or death) of the virus,
- the widespread transmission in communities and healthcare facilities in the currently affected countries, and
- 3. the strained health systems in the currently affected and most at-risk countries.

Coordinated public health actions are essential to stop and reverse the spread of Ebola. Healthcare workers who take care of patients with Ebola are not only helping the nations facing the Ebola outbreak but also protecting people in the United States by helping to fight the outbreak at its source. The risk in this country will only be fully addressed when the current outbreak in Africa is over, and the participation of US and other healthcare workers from outside of the <u>countries with widespread transmission</u> is essential to control the disease.

With the complex nature and seriousness of the outbreak, CDC has created interim guidance for monitoring people potentially exposed to Ebola and for evaluating their intended travel, including the application of movement restrictions when indicated. This interim guidance has been updated by establishing a "low (but not zero) risk" category; adding a "no identifiable risk" category; modifying the recommended public health actions in the high, some, and low (but not zero) risk categories; and adding recommendations for specific groups and settings.

## Summary of CDC Interim Guidance for Monitoring and Movement of People Exposed to Ebola Virus

Exposure Category	Clinical Criteria	Public Health Actions
High risk includes any of the following: Fever (subjective fever or measured	temperature ≥100.4°F/38°C) OR any of the following: <u>*</u> • severe headache • muscle pain • vomiting • diarrhea • stomach pain	<ul> <li>Implement rapid isolation with immediate contact of public health authorities to arrange for safe transport to an appropriate healthcare facility for Ebola evaluation</li> <li>Medical evaluation is required.         <ul> <li>Isolation orders may be used to ensure compliance</li> <li>Air travel is permitted only by air medical transport</li> </ul> </li> <li>If medically evaluated and discharged with a diagnosis other than Ebola, conditions as outlined for asymptomatic individuals in this exposure category will apply</li> </ul>
	<ul> <li>Direct active monitoring</li> <li>Public health authority will ensure, through orders as necessary, the following minimum restrictions:         <ul> <li>Controlled movement: exclusion from all long-distance and local public conveyances (aircraft, ship, train, bus, and subway)</li> <li>Exclusion from public places (e.g., shopping centers, movie theaters), and congregate gatherings</li> <li>Exclusion from workplaces for the duration of the public health order, unless approved by the state or local health department (telework is permitted)</li> </ul> </li> <li>Non-congregate public activities while maintaining a 3-foot distance from others may be permitted (e.g., jogging in a park)</li> <li>Federal public health travel restrictions (Do Not Board) will be implemented to enforce controlled movement</li> <li>If travel is allowed, individuals are subject to controlled movement             <ul> <li>Travel by noncommercial conveyances only</li> <li>Coordinated with public health authorities at both origin and destination</li> <li>Uninterrupted direct active monitoring</li> </ul> </li> </ul>	

### Summary of CDC Interim Guidance for Monitoring and Movement of People Exposed to Ebola Virus

Exposure Category Some risk includes any of the following: • In <u>countries with widespread Ebola virus</u> <u>transmission</u> : direct contact while using <u>appropriate PPE</u> with a person with Ebola while the person was symptomatic • Close contact in households, healthcare facilities, or community settings with a person	Clinical Criteria Fever (subjective fever or measured temperature ≥100.4°F/38°C) OR any of the following: <u>*</u> • severe headache • muscle pain • vomiting • diarrhea	Public Health Actions     Implement rapid isolation with immediate contact of public health     authorities to arrange for safe transport to an appropriate healthcare     facility for Ebola evaluation     Medical evaluation is required         Solation orders may be used to ensure compliance         Air travel is permitted only by air medical transport     If medically evaluated and discharged with a diagnosis other than Ebola.
<ul> <li>with Ebola while the person was symptomatic</li> <li>Close contact is defined as being for a prolonged period of time while not wearing <u>appropriate PPE</u> within approximately 3 feet (1 meter) of a person with Ebola while the person was symptomatic</li> </ul>	<ul> <li>stomach pain</li> <li>unexplained bruising or bleeding</li> </ul>	conditions as outlined for asymptomatic individuals in this exposure category will apply
	Asymptomatic (no fever or other symptoms consistent with Ebola)	<ul> <li>Direct active monitoring</li> <li>The public health authority, based on a specific assessment of the individual's situation, will determine whether additional restrictions are appropriate, including: <ul> <li>Controlled movement: exclusion from long-distance commercial conveyances (aircraft, ship, train, bus) or local public conveyances (e.g., bus, subway)</li> <li>Exclusion from public places (e.g., shopping centers, movie theaters), and congregate gatherings</li> <li>Exclusion from workplaces for the duration of a public health order, unless approved by the state or local health department (telework is permitted)</li> </ul> </li> <li>Non-congregate public activities while maintaining a 3-foot distance from others may be permitted (e.g., jogging in a park)</li> <li>Other activities should be assessed as needs and circumstances change to determine whether these activities may be undertaken</li> <li>Any travel will be coordinated with public health authorities to ensure uninterrupted direct active monitoring</li> <li>Federal public health travel restrictions (<u>Do Not Board</u>) may be implemented based on an assessment of the particular circumstance or For travelers arriving in the United States, implementation of federal public health travel restrictions would occur after the traveler reaches the final destination of the itinerary</li> </ul>

### Summary of CDC Interim Guidance for Monitoring and Movement of People Exposed to Ebola Virus

	01-1-1-0-14-1-	
<ul> <li>Exposure Category</li> <li>Low (but not zero) risk includes any of the following: <ul> <li>Having been in a country with widespread Ebola virus transmission within the past 21 days and having had no known exposures</li> <li>Having brief direct contact (e.g., shaking hands), while not wearing appropriate PPE, with a person with Ebola while the person was in the early stage of disease</li> <li>Brief proximity, such as being in the same room for a brief period of time, with a person with Ebola while the person was symptomatic</li> <li>In countries without widespread Ebola virus transmission: direct contact while using appropriate PPE with a person with Ebola while the person was symptomatic</li> </ul> </li> </ul>	Clinical Criteria Fever (subjective fever or measured temperature ≥100.4°F/38°C) OR any of the following:* • vomiting • diarrhea • unexplained bruising or bleeding Asymptomatic (no fever, vomiting, diarrhea, or unexplained bruising or bleeding)	<ul> <li>Public Health Actions</li> <li>Implement rapid isolation with immediate contact of public health authorities to arrange for safe transport to an appropriate healthcare facility for Ebola evaluation</li> <li>Medical evaluation is required.         <ul> <li>Isolation orders may be used to ensure compliance</li> <li>Air travel is permitted only by air medical transport</li> </ul> </li> <li>If medically evaluated and discharged with a diagnosis other than Ebola, conditions as outlined for asymptomatic individuals in this exposure category will apply</li> <li>No restrictions on travel, work, public conveyances, or congregate gatherings</li> <li>Direct active monitoring for:         <ul> <li>U.Sbased healthcare workers caring for symptomatic Ebola patients while wearing appropriate PPE</li> <li>Travelers on an aircraft with, and sitting within 3 feet of, a person with Ebola</li> <li>Active monitoring for all others in this category</li> </ul> </li> </ul>
<ul> <li>No identifiable risk includes:</li> <li>Contact with an asymptomatic person who had contact with person with Ebola</li> <li>Contact with a person with Ebola before the person developed symptoms</li> </ul>	Symptomatic (any) Asymptomatic	Routine medical evaluation and management of ill persons, as needed     No actions needed
<ul> <li>Having been more than 21 days previously in a <u>country with widespread Ebola virus</u> <u>transmission</u></li> <li>Having been in a <u>country without widespread</u> <u>Ebola virus transmission</u> and not having any other exposures as defined above</li> </ul>		

# INTERIM GUIDELINES FOR PREVENTION AND CONTROL OF EBOLA VIRUS DISEASE

- Inter-Agency Coordination on Prevention or Minimization of Entry and Spread of EBOLA Virus
- Procedures for Isolation, Case Management and Infection Control for EVD
- EBOLA Virus Disease Surveillance and Reporting



### **Transmission of Ebola**

Through <u>direct contact</u> :

- Blood or body fluids of an infected symptomatic person
- Splashes of body fluids
- Exposure to objects contaminated with infected secretions
  - needles
  - contaminated surfaces or equipment



#### **RESEARCH INSTITUTE FOR TROPICAL MEDICINE**

### Ebola

### What's the difference between infections spread through the air or by droplets?

# Germs like chickpox and TB are spread through the air.

Airborne spread happens when a germ floats through the air after a person talks, coughs, or sneezes. Germs may land in the eyes, mouth, or nose of another person.

If a germ is airborne, direct contact with the infected person is NOT needed for someone else to get sick. Airborne spread diseases include: chickenpox, tuberculosis.

#### Ebola is spread through droplets.

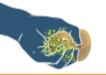


Droplet spread happens when germs traveling inside droplets that are coughed or sneezed from a sick person enter the eyes, nose, or mouth of another person. Droplets travel short distances, less than 3 feet (1 meter) from one person to another.

A person might also get infected by touching a surface or object that has germs on it and then touching their mouth or nose.

Droplet spread diseases include: plague, Ebola.

#### Droplet spread on doorknob



#### How do I protect myself from getting sick?

- Wash your hands often with soap and water. If soap and water are not available, use an alcohol-based hand sanitizer.
- Cover your cough! Cover your nose and mouth with a tissue when you cough or sneeze. Throw the tissue in the trash after you use it.
- Avoid close contact with people who are sick.
- Avoid touching your eyes, nose and mouth. Germs spread this way.
- Clean and disinfect commonly touched surfaces like doorknobs, faucet handles, and toys, since the Ebola virus may live on surfaces for up to several hours.

#### Is Ebola airborne?

No. Ebola is not spread through the airborne route nor through water or food.

#### Is Ebola spread through droplets?

Yes. To get Ebola, you have to directly get body fluids (like pee, poop, spit, sweat, vornit, semen, breast milk) from someone who has Ebola in your mouth, nose, eyes or through a break in your skin or through sexual contact.

Air, food, and water do not carry the Ebola germs.



Centers for Disease Control and Prevention Office of the Director

# Personal protective equipment







PPE when handling a case of EVD

Both dressing and undressing should be supervised by a trained member of the team. These instructions should be displayed on the wall in the dressing and undressing room:



http://who.int/entity/csr/disease/ebola/put\_on\_ppequipment.pdf?ua=1



http://who.int/entity/csr/disease/ebola/remove\_ppequipment.pdf?ua=1



# INTERIM GUIDELINES FOR PREVENTION AND CONTROL OF EBOLA VIRUS DISEASE

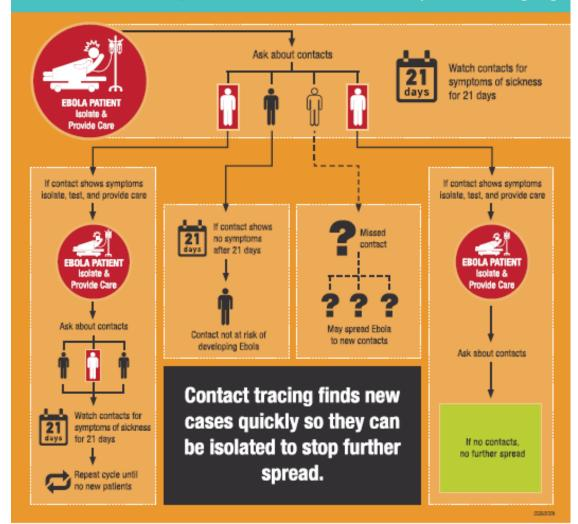
- Inter-Agency Coordination on Prevention or Minimization of Entry and Spread of EBOLA Virus
- Procedures for Isolation, Case Management and Infection Control for EVD
- EBOLA Virus Disease Surveillance and Reporting

What is contact tracing? Contact tracing can stop the Ebola outbreak in its tracks




U.S. Department of Health and Human Services Centers for Disease Control and Prevention

**Contact tracing** is finding everyone who comes in direct contact with a sick Ebola patient. Contacts are watched for signs of illness for 21 days from the last day they came in contact with the Ebola patient. If the contact develops a fever or other Ebola symptoms, they are immediately isolated, tested, provided care, and the cycle starts again—all of the new patient's contacts are found and watched for 21 days. **Even one missed contact can keep the outbreak going.** 



### Structures of Ebola Vaccine Candidates rVSV (Panel A) and cAd3 (Panel B)



Kanapathipilla R. et al. N Engl J Med 2014

### Consolidated Ebola Virus Disease Preparedness Checklist

17 October 2014



### The Consolidated Checklist for Ebola Virus Disease Preparedness

Component	What this component is about	Why this needs to be in place and ready
Overall coordination	These are all efforts to clarify roles and responsibilities of national authorities and international partners in preparedness activities under a shared set of objectives.	This will allow to minimise duplication of efforts and ensure maximum impact from limited resources that are currently available.
Rapid Response Team (RRT)	RRT is a group of experienced experts that are on stand-by and can reach any part of the country within 24 hours. Their actions will help to contain/stop an outbreak early on. They will survey the first case(s), provide health care in a central facility, engage with the community and carry out infection, prevention and control measures.	As countries will not know exactly in which geographical area a first case will emerge, a fully operational RRT is critical to be able to act immediately once a suspicious case is reported. They will act as an initial stabilising resource in the earliest phase of the outbreak.
Public awareness and community engagement	These are efforts to promote the understanding of at risk communities on Ebola and address any stigma hampering EVD emergency healthcare and effective surveillance. Instead, the community has a crucial role in the alert.	In currently affected countries, health centres have been attacked as people were highly afraid and false rumours about the disease spread.
Infection Prevention and Control	This is to develop optimum IPC capacity and support facilities to ensure safe working conditions within healthcare facilities and social mobilization.	The ongoing epidemic in West Africa have caused considerable fatality of healthcare workers (average rate of infections 5-6%). IPC and safe working conditions are critical components to deliver emergency healthcare.
Case management a) Ebola Treatment Centre (ETC)	These are all efforts to develop or repurpose an existing facility as EVD ETC to treat 15 patients and have them fully operational. It includes the physical infrastructure as well as the capacities of staff to manage EVD cases.	The lack of functional ETCs in the beginning of an outbreak can lead to a small outbreak getting out of control. Therefore, having at least one fully operational ETC facility before a first case occurs is important to contain an outbreak early on.
Case management b) Safe burials	These are efforts to ensure safe burial with due regard to local custom and religion while safe handling of deceased is necessary to prevent wider transmission to communities.	Unsafe burial of Ebola victims has caused considerable community infection during burial ceremonies and is one of the main risk factors.
Epidemiological Surveillance	This is a cross-country effective alerting/notification system to immediately investigate a person for potential EVD.	The key to success in controlling EVD is largely dependent on timely and accurate community based surveillance.
Contact Tracing	These are all efforts that need to be in place to identify and track the chain of transmission within the first 72 of reporting a confirmed/suspected case.	Rapid contact tracing and immediate monitoring is essential to stop/limit the transmission to other people
Laboratory	These are all efforts to ensure that samples are safely taken and transported to laboratories which are ready to swiftly analyse them.	Rapid confirmation of cases is crucial to contain an outbreak, trace contacts and provide emergency healthcare.
Capacities at Points of Entry	Efforts to get Points of Entry ready to deal with an Ebola case once it occurs. This includes the preparation of facilities as well as increasing staff capacity.	An effective targeted screening at Point of Entries will help to prevent cross border transportation of infections.

# The Global Threat of Epidemic Infectious Diseases Projected Global Trends

- Asian countries will lead in economic growth
- Asian Cities will lead in population growth
  - Circular rural to urban migration
  - Increased globalization
  - Increased trade
  - Increased movement of people, animals and commodities
  - Increased movement of pathogens
  - Increased probability of epidemic disease
  - Increased threat to global economic security

# **Challenges:**

### Addressing "Diseases without Borders" (1)

- "One Health" approach because we are interconnected
- Effective global AND local surveillance, forecasting and preparedness systems:
  - Political commitment and cooperation/compliance
  - Capacity building for early detection/verification/reporting and preparedness
  - Improved infrastructure and tools, including rapid ICT
- Cross-disciplinary and cross-sectoral collaboration

# **Challenges:**

### Addressing "Diseases without Borders" (2)

- Shared resources: surveillance tools, sample specimens and genome sequencing, equitable access to new vaccines and antimicrobials
- "Push" and "pull" incentives for vaccine and antibiotic R&D
- Harness information technology and social media to engage the citizens of the world

### TURNING EVIDENCE INTO POLICY - Shifting the Paradigm on Emerging Infections

Obtaining data

**Current/past outbreaks** 

Understanding the determinants and risk factors through research Ecological and environmental Epidemiological and biological Socioeconomic and political Interdisciplinary risk assessments

> Developing and testing mitigation strategies Modelling Trials Surveillance, prevention and control strategies

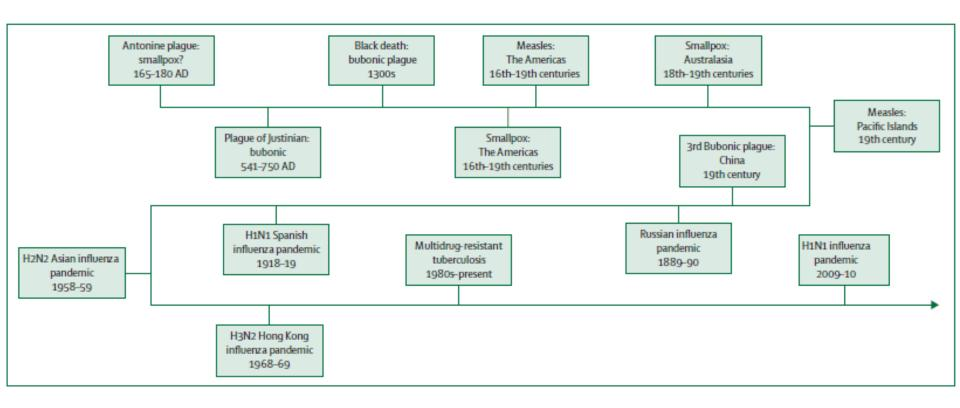
> > **Policy uptake**

Submission of evidence to policy makers for discussion, review, implementation

Adapted from McCloskey et al Lancet Infect Dis 2014;14;1001-10

# WILL WE EVER ELIMINATE EMERGING INFECTIOUS DISEASES?

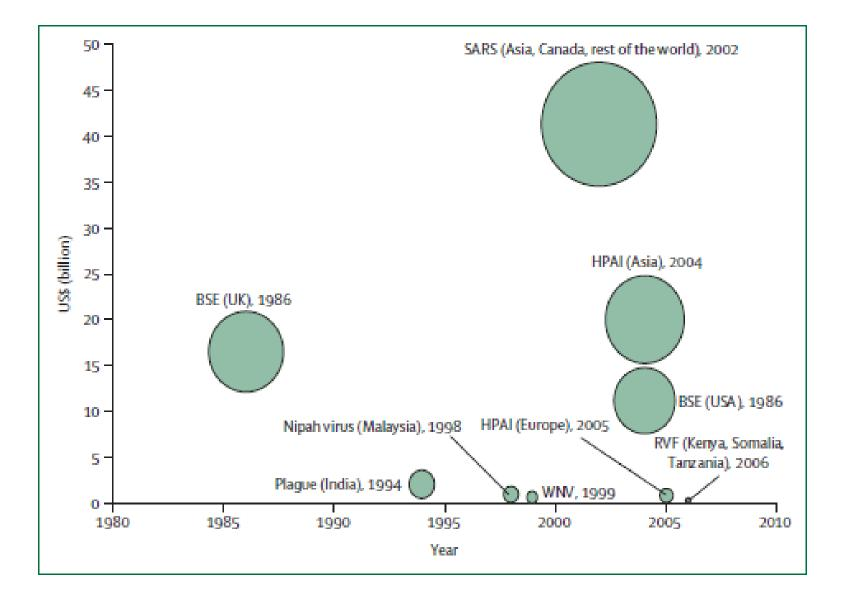
"Each new disease brings unique challenges, forcing us to continually adapt to ever-shifting threats. The battle against emerging infectious diseases is a continual process; winning does not mean stamping out every last disease, but rather getting out ahead of the next one." Morens and Fauci PLOS 2013



#### A timeline of major pandemics transmissible through the respiratory tract

Interpandemic phase	Alert phase	Pandemic phase	Transition phase			
Support emergency risk management capacity development	Conduct global risk assessment through IHR (2005) mechanisms Provide advice to Member States Activate support networks, advisory groups, partner networks Deploy antivirals Intensify regulatory preparedness	Scale response as indicated by the global risk assessment Declare a pandemic Provide continued support to affected Member States	Scale response as indicated by the global risk assessment Consider the modification or termination of temporary measures and termination of a PHEIC			
Risk assessment						
Preparedness	Resp	Recovery				

### WHO continuum of pandemic phases with actions for risk management



#### Estimated cost of selected emerging zoonotic diseases (1986–2006)


69145

#### ECONOMIC AND SECTOR WORK

PEOPLE, PATHOGENS AND OUR PLANET

Volume 2

The Economics of One Health



### TURNING EVIDENCE INTO POLICY - Shifting the Paradigm on Emerging Infections

Obtaining data

**Current/past outbreaks** 

Understanding the determinants and risk factors through research Ecological and environmental Epidemiological and biological Socioeconomic and political Interdisciplinary risk assessments

> Developing and testing mitigation strategies Modelling Trials Surveillance, prevention and control strategies

> > **Policy uptake**

Submission of evidence to policy makers for discussion, review, implementation

Adapted from McCloskey et al Lancet Infect Dis 2014;14;1001-10

#### ANALYSIS

### Prevention is better than cure for emerging infectious diseases

Emerging infectious diseases have the potential to cause considerable morbidity, mortality, and economic damage. David Heymann and Osman Dar explain why we need to shift the emphasis from responding to emerging infections once detected to preventing them from occurring in the first place

populations from a non-human primate; or staphylococcal and mycobacterial species. existing infections that are becoming more com-Dengue fever, and chikungunya.3

are a matter for tropical disease specialists, but they are important to doctors and policy makers, vets, farmers, traders, and economics globally. Although some emerging infections are specific in tropical areas, such as Ebola and Marburg haemorrhagic fevers, infections that emerge there can A review of emerging infectious diseases in the Giobai response when disease strikes spread to other parts of the world, as seen with HIV. There are also many examples of diseases

menying infectious diseases (emerging originating in non-tropical settings, including infections) have caused tens of billions severe acute respiratory syndrome (SAIS), influof dollars' worth of damage in the past energy (H5N1), variant Creutz felds Jakob disease/ 20 years and the costs are continuing to bovine spongtform encephalopathy (BSE), and rise.11 Emerging inflections can be new foodborne Escherichia coll 0157 infections.13 infections, such as HIV (when first discovered), Another problem is infections that have emerged which is thought to have emerged in human in new forms-for example, multidrug resistant

Over the past decades there has been increasmon or spreading in geographically new areas ing recognition that theway we deal with infecas a result of changes in the micro-organisms or tious disease is often reactive and too late. New changing climate and include West Nile fever, diseases are often identified only after they have transferred to humans and sometimes many Many people assume that emerging infections years after the breach in the species barrier." In this article we describe how doctors and other professions are beginning to work together to stop emerging infections earlier.

#### How do infectious diseases emerge?

past 60 years suggests that just under two thirds Countries that are members of the World Health were transmitted from animals, with just over Organization are legally required to report to WHO



recent emerging infection, Middle East respiratory syndrome coronavirus (MERS-CoV), which was first reported in 2012, may be associated with dromedary camels.' Globalisation and foreign travel have resulted in new convergences of people, animals, and the environment and have altered ecosystems, providing some microbes with the opportunity to breach species barriers (box). Humans have infringed on animal habitats and international trade has lengthened supply chains," but one of the most important changes is the increased human demand for meat and animal products and consequent increase in animal husbandry, which is thought to be one stantificant cause of the increased emergence of novel influence virus simins in Asia,\* 10

#### KEY MESSAGES

- Most emerging infectious diseases occur where animals meet humans The world's increased demand for meat has been one cause of disrupted ecosystems and increased the potential for emerging Infections Since 2005 there has been a change of
- emphasis from control to prevention or minimisation at the source, but more must be done to show its cost effectiveness. One Health brings together researchers and workers from health, agriculture, environment, and commerce to tackle the
- problem from all angles
- It is hoped that this approach will improve human health and reduce economic costs by preventing emerging infections at their
- STORTE



Disinfecting a duck enclosure in China in a bid to prevent the spread of bird flu



### People, Pathogens and Our Planet Volume 1: Towards a One Health Approach for Controlling Zoonotic Diseases



# **One World One Health**

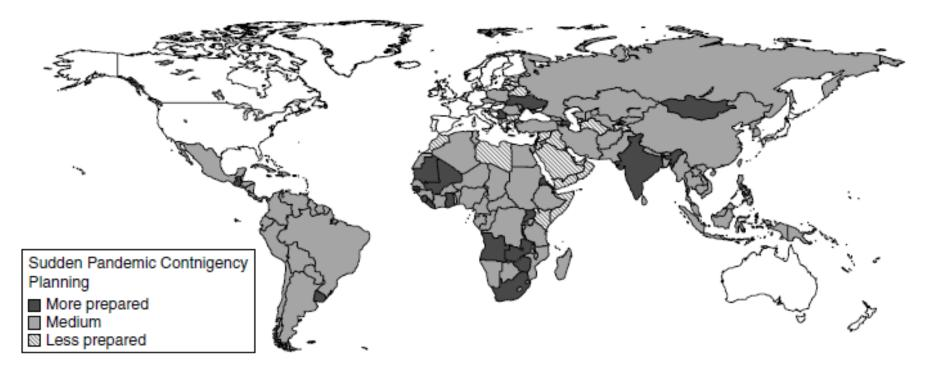
- An international, interdisciplinary and cross-sectoral approach
- Surveillance, monitoring, prevention, control and mitigation of emerging diseases
- Recognizes linkages among human, animal and ecosystem health domains
- A framework for preventing emerging infectious diseases of animal origin (instead of simply responding to them once they have occurred)

ONE WORLD ONE HEALTH KEY Recommendations

- Foster political will
- Support partnership and collaboration
- Data sharing and integration
- Build capacity (infrastructure and skills)
- Develop communication strategies and plans
- Provide incentives for reporting adverse events
- Encourage stakeholder and community engagement
- Develop supra-country approaches

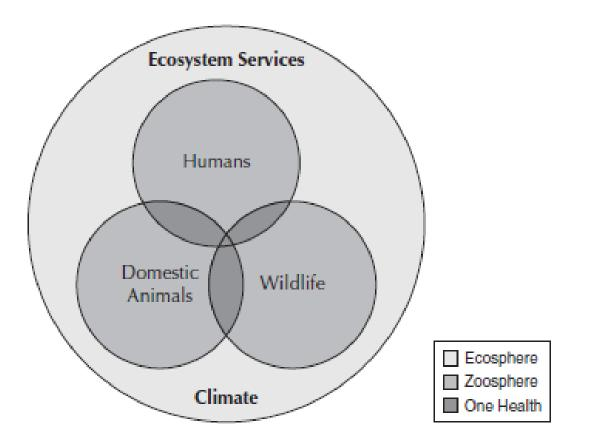
#### UN System Pandemic Preparedness Map

Overall level of pandemic preparedness



United Nations Pandemic Influenza Contingency, Office for the Coordination of Humanitarian Affairs. (Interactive map available at http://www.un-pic.org/web/)

### **Interacting Health Domains**



<u>The Global Public Health Intelligence Network</u> (GPHIN) focuses primarily on four human diseases: influenza, polio, SARS, and smallpox. The GPHIN was developed under the auspices of the WHO and is open to governments on a user fee basis. In addition to its four focal diseases, the network also monitors for certain diseases in which an outbreak would constitute "a public health emergency of international concern" (PHEIC).

<u>The Global Outbreak Alert and Response Network</u> is in place to follow up on any such outbreak identified by the GPHIN. It provides support to national governments on disease identification and characterization, outbreak preparedness and aid to affected populations. It is also under the auspices of the WHO.

<u>The Program for Monitoring Emerging Diseases</u> (ProMED)<sup>4</sup> is a disease reporting system of the International Society for Infectious Diseases. It is based on formal and informal sources of information. Data on human, animal, and plant diseases are collected by volunteers and screened by expert moderators. Most sources of information come from the US. Reporting by developing countries, particularly in sub-Saharan Africa, remains weak.

<u>The Global Early Warning System for Major</u> Animal Diseases (GLEWS) was set up to improve the tracking of diseases among animals in high-risk areas. The two zoonotic diseases it currently focuses on are HPAI and Rift Valley fever. Its principal source of data is the FAO, although it uses information from the OIE and WHO as well. It also uses a number of advanced databases such as ProMED, and the GPHIN.

The World Animal Health Information Database (WAHID) is used to store and summarize information on diseases reported to OIE.

<u>Med-Vet-Net</u> is a European network that maintains a database for the prevention and control of zoonoses and food-borne diseases.

<u>The Global Emerging Infections Surveillance and</u> <u>Response System (GEIS)</u> of the US Department of Defense focuses on infectious disease with a potential health risk for US military personnel.

<u>ArboNET</u>, the US national surveillance system for arboviral diseases, has a surveillance system for West Nile virus that can serve as an integrated system at the national level.

<u>The Emerging Infectious Diseases Network (EIN),</u> developed by the University of Iowa under the auspices of the US Centers for Disease Control and Prevention (CDC), is based on a network of pediatric, internist, and public health officials.

Source: Institute of Medicine and National Research Council 2008. Achieving Global Sustainable Capacity for Surveillance and Response of Emerging Diseases of Zoonotic Origin: Workshop Report. The National Academies Press. Washington, DC.

### Recommendations of the WHO Review Committee on the Functioning of the 2005 International Health Regulations (IHR) in Relation to the 2009 H1N1 Influenza Pandemic


- Implementation of the core capacities
- WHO Event Information Site
- Evidence-based decisions on international travel and trade
- Authority /resources for National Focal Points
- WHO's internal capacity for sustained response
- Practices for the appointment of an emergency committee
- Pandemic preparedness guidance
- Measures to assess pandemic severity
- Management of guidance documents
- Strategic, organization-wide communications policy
- Advance agreements for vaccine distribution and delivery
- More extensive global public health reserve workforce
- Contingency fund for public health emergencies
- Agreement on the sharing of viruses, access to vaccines, and other benefits
- Comprehensive influenza research and evaluation program

### Ebola Kit 1

### Ebola Kit 2



### Structures of Ebola Vaccine Candidates rVSV (Panel A) and cAd3 (Panel B)



Kanapathipilla R. et al. N Engl J Med 2014

# The Global Threat of Epidemic Infectious Diseases Projected Global Trends

- Asian countries will lead in economic growth
- Asian Cities will lead in population growth
  - Circular rural to urban migration
  - Increased globalization
  - Increased trade
  - Increased movement of people, animals and commodities
  - Increased movement of pathogens
  - Increased probability of epidemic disease
  - Increased threat to global economic security

# **Challenges:**

### Addressing "Diseases without Borders" (1)

- "One Health" approach because we are interconnected
- Effective global AND local surveillance, forecasting and preparedness systems:
  - Political commitment and cooperation/compliance
  - Capacity building for early detection/verification/reporting and preparedness
  - Improved infrastructure and tools, including rapid ICT
- Cross-disciplinary and cross-sectoral collaboration

# **Challenges:**

### Addressing "Diseases without Borders" (2)

- Shared resources: surveillance tools, sample specimens and genome sequencing, equitable access to new vaccines and antimicrobials
- "Push" and "pull" incentives for vaccine and antibiotic R&D
- Harness information technology and social media to engage the citizens of the world

### TURNING EVIDENCE INTO POLICY - Shifting the Paradigm on Emerging Infections

Obtaining data

**Current/past outbreaks** 

Understanding the determinants and risk factors through research Ecological and environmental Epidemiological and biological Socioeconomic and political Interdisciplinary risk assessments

> Developing and testing mitigation strategies Modelling Trials Surveillance, prevention and control strategies

> > **Policy uptake**

Submission of evidence to policy makers for discussion, review, implementation

Adapted from McCloskey et al Lancet Infect Dis 2014;14;1001-10

# WILL WE EVER ELIMINATE EMERGING INFECTIOUS DISEASES?

"Each new disease brings unique challenges, forcing us to continually adapt to ever-shifting threats. The battle against emerging infectious diseases is a continual process; winning does not mean stamping out every last disease, but rather getting out ahead of the next one." Morens and Fauci PLOS 2013