

Joseph R. Villordon, R.E.E., MBA Vice-Chair, Quality Council IT-BPM Association of the Philippines (IBPAP)



Information Technology & Business Process Association of the Philippines

- Founded in 2004
- Enabling organization for the IT-BPM Industry Associations (IAs) and Global In-House Center (GICs)
- Serves as the one-stop information and advocacy gateway for the industry
- Assists investors in setting up operations easily and quickly
- Conducts business research for the industry
- Serves as the gateway for knowledge sharing and networking among members
- Enables PPP (Public-Private-Partnership) for talent development programs



Information Technology & Business Process Association of the Philippines

















WHO'S WITH US?

Voice - Based Services Suppliers













Banking, Financial Services and Insurance

















GE Money

Bank of America **

NASSCOM'S Top BPOs



























Homegrown Suppliers



IT and Software Services



Shared Service Centers / Captives











































IT & Business Process Association PHILIPPINES

WHO'S WITH US?

Engineering Services Outsourcing

Networks















PHINMA





TEMIC









Creative Services Outsourcing



SUN GAME

























HR Outsourcing

















Medical Services Outsourcing

















Legal Process Outsourcing

























Clinical Research Outsourcing



Western Wats



























Maintenance, Repair, Overhaul Services





















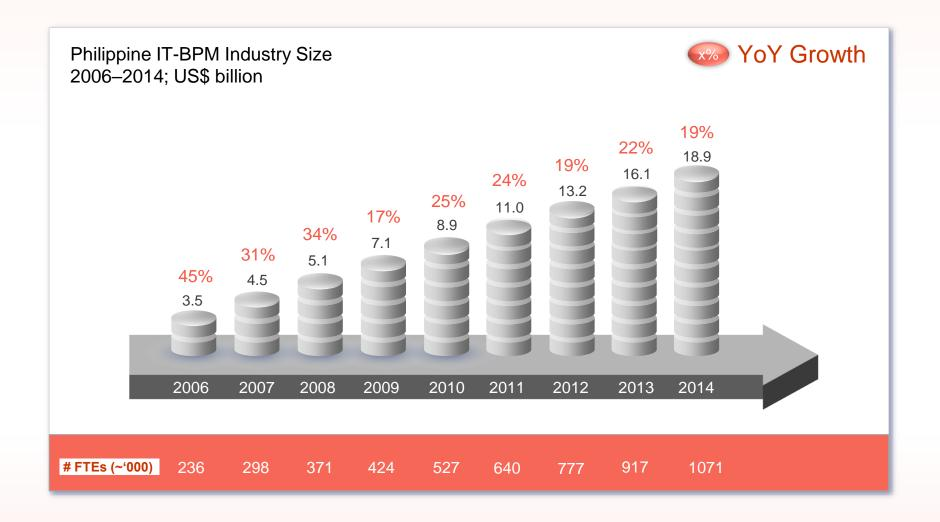




ASIAN AEROSPACE

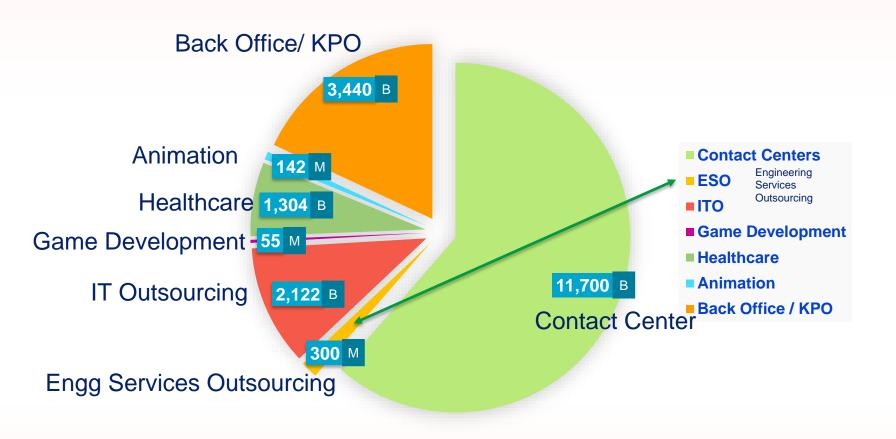


INDUSTRY PERFORMANCE 06-14





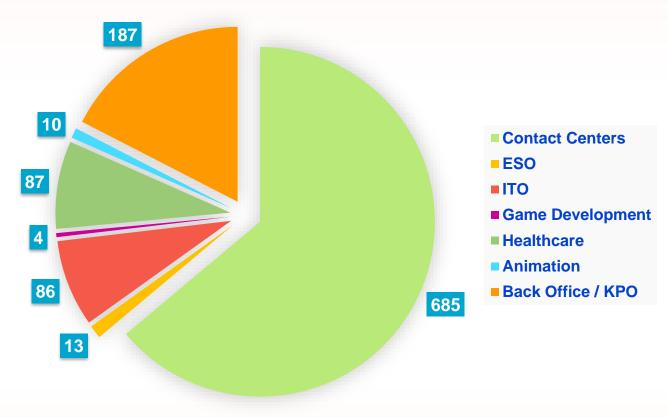
2014 REVENUE DISTRIBUTION





2014 HEADCOUNT DISTRIBUTION







A wide range of services are delivered from the Philippines



IT applications services (ITO)

Application development and maintenance

- Application development
- · AD integration and testing
- Application Maintenance System Integration
- Analysis
- Design
- Development
- · Integration and testing
- Package implementation

IT Infrastructure Services

- Help desk
- · Desktop support
- · Data centre services
- Mainframe
- · Network operations
- IT consulting

Software product development

- · New product development
- · System testing
- · Localization/Support
- Gaming

Business process services (BPO)

Horizontal processes

- Contact centers
- Human resources
- · Finance and accounting
- Supply chain (procurement, logistics management)

Industry/vertical processes

- · Banking and insurance
- Telecom
- Public sector
- · Utilities
- Health care
- High-tech
- · Oil & Gas
- Consumer products

KPO

- Business research, financial research
- Animation
- Data analytics
- · Legal process and patent research
- · Other high-end processes

Engineering services (ESO)

Manufacturing Engineering

- · Upstream product engineering
 - Concept design
 - Simulation
 - Design engineering
- · Downstream product engineering
 - CAD/CAM/CAE
 - Embedded software
 - Localization
- · Plant and process engineering

Architecture design

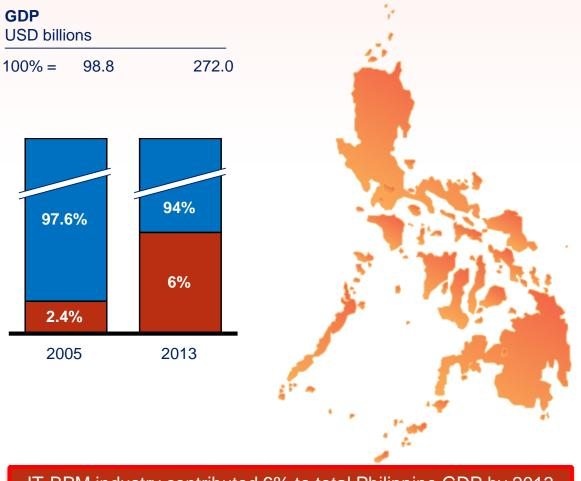
- · Design process
- · Building Management models



20

THE INDUSTRY & THE ECONOMY

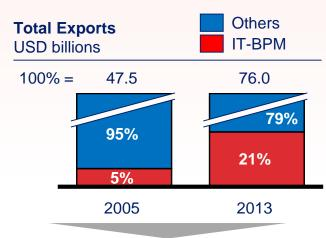
10



IT-BPM industry contributed 6% to total Philippine GDP by 2013

Note: GDP at current prices

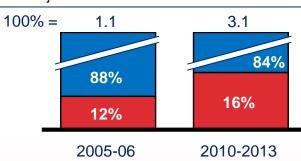
Source: Philippine Statistical Authority (PSA); BSP; DOLE-BLES; team analysis



Industry's 27% CAGR for 8 years exceeded 6% CAGR of total exports for the same period

Employment contribution

Million jobs

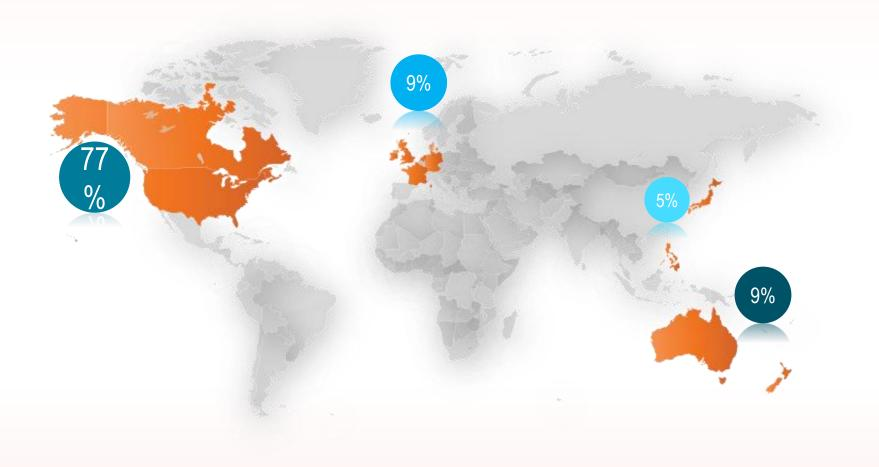


The IT-BPM industry contributed 16% to annual increases in total no. of employed individuals for the past four years



KEY GLOBAL MARKETS

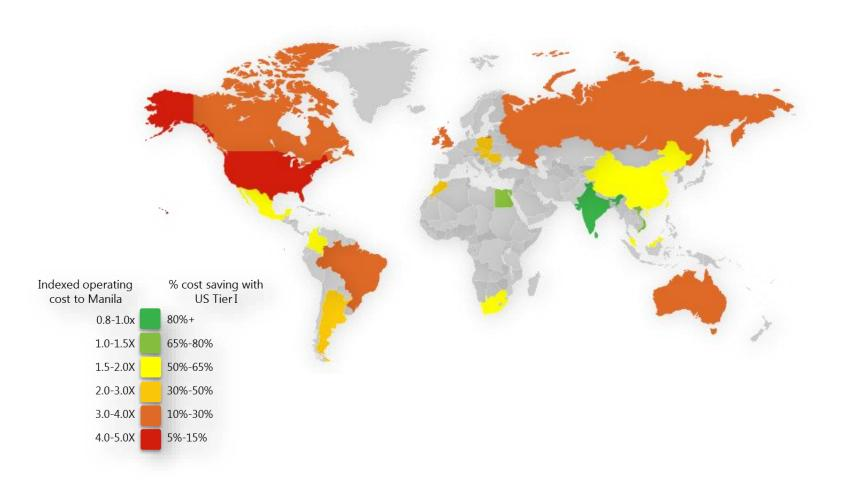
Revenue Contribution by Regions (%, 100% = USD 18 BN+)





COST EFFECTIVENESS

Indexed Operating Costs per FTE per Annum (BPM Market Range)



Tholons Analysis



WHY THE PHILIPPINES?



Scalable Educated Talent Pool



Cost Competiveness



Excellent Infrastructure



Government Support & Public-Private Partnership



Proven Track Record



TALENT POOL

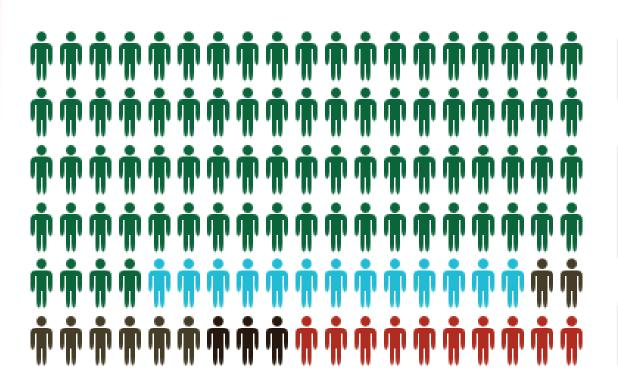
Number of college degree graduates	2013 Projection	2016 Projection
Medical and natural sciences, allied fields	158,159	183,459
Business, accounting, and related fields	119,526	129,168
Social and behavioral sciences, education	67,474	65,558
Engineering and architecture	57,799	63,191
IT-related and mathematics	57,921	65,420
Fine arts, masscom, humanities	13,549	14,673
TOTAL Tertiary level	533,273	584,474

- 500,000+ college graduates per year
- 3,000+ CPAs
- English proficiency & other languages
- Affinity with Western culture
- Customer service orientation
- Highly trainable
- Cost effective
- High level of commitment and loyalty

	Рор	Labor force	Unemp rate	Literacy
World	7,111M	3,302M	6.0%	83.7%
India	1,221M	487M	8.5%	61.0%
China	1,350M	799M	6.5%	92.2%
Brazil	201M	106M	5.5%	88.6%
Philippines	105M	41M	7.0%	92.6%



THE SCALE ADVANTAGE



- 300k employed outside of Metro Manila
- Domestic Growth + Impact Sourcing pushing up employment in Next Wave Cities
- 140k employed in 3 Centers of Excellence

Metro Manila

Metro Cebu

Metro Clark

Metro Bacolod

Next Wave Cities



COST COMPETIVENESS – VOICE SERVICES

Direct operating cost¹ per FTE for English voice work 2013; US\$ '000 per annum per FTE

MARKET AVERAGES

ENGLISH LANGUAGE VOICE EXAMPLE



Philippines is one of the lowest cost destinations for English voice work and comparable to India



COST COMPETIVENESS - NON-VOICE

Direct operating cost¹ per FTE for F&A transactional work 2012; US\$ '000s per annum per FTE

MARKET AVERAGES

FAO EXAMPLE



1 Ongoing costs only; excludes margins/mark-ups, centralized corporate overheads, initial investment, set-up costs, and travel costs

Note: Exchange rates for local currencies with respect to the U.S. Dollar have been averaged for 18 months from 1-Jan-2011 to 30-July-2012

Source: Everest Group (2012)

IBPAP, Tholons Analysis



SALARY COMPARISON – SOFTWARE & IT

Graphic Designer		
Annual Salary in US Dollars		
COUNTRY	SALARY	
Philippines	5,657.71	
India	11,000.00	
Malaysia	12,084.52	
Hong Kong	14,625.27	
Germany	24,052.92	
UK	31,783.96	
New Zealand	35,549.96	
Italy	39,846.10	
Japan	40,006.70	
Ireland	40,867.83	
Canada	44,000.00	
Netherlands	54,144.93	
Belgium	54,298.13	
USA	57,000.00	
Spain	59,598.95	
Australia	64,000.00	
Switzerland	96,306.28	

Software Developer		
Annual Salary in US Dollars		
COUNTRY	SALARY	
Philippines	7,521.81	
India	14,000.00	
Malaysia	15,392.85	
Japan	31,245.72	
Spain	31,883.11	
Italy	32,472.89	
Hong Kong	34,317.56	
UK	43,682.42	
Belgium	46,647.21	
Ireland	46,959.47	
New Zealand	50,423.05	
Netherlands	56,680.92	
Germany	57,581.76	
Denmark	58,237.00	
Canada	64,000.00	
Switzerland	69,741.50	
USA	94,000.00	
Australia	106,000.00	

Web Developer		
Annual Salary in US Dollars		
COUNTRY	SALARY	
Philippines	6,783.83	
Malaysia	7,655.37	
India	12,000.00	
Spain	31,962.36	
UK	34,124.34	
Belgium	34,571.72	
Hong Kong	34,638.38	
New Zealand	46,610	
Ireland	47,451.28	
Netherlands	50,218.75	
Denmark	50,770.00	
Germany	52,163.32	
Italy	52,218.26	
Canada	60,000.00	
USA	76,000.00	
Japan	85,929.53	
Australia	87,000.00	

Sr. Web Developer		
Annual Salary in US Dollars		
COUNTRY	SALARY	
Philippines	9,054.33	
Malaysia	19,124.36	
India	30,758.10	
Italy	30,758.00	
Hong Kong	34,638.38	
UK	52,134.56	
Spain	52,697.89	
Netherlands	57,438.36	
Ireland	61,159.00	
Canada	69,000.00	
Denmark	69,225.00	
Germany	71,540.91	
Switzerland	97,617.70	
USA	107,000.00	
Australia	115,000.00	



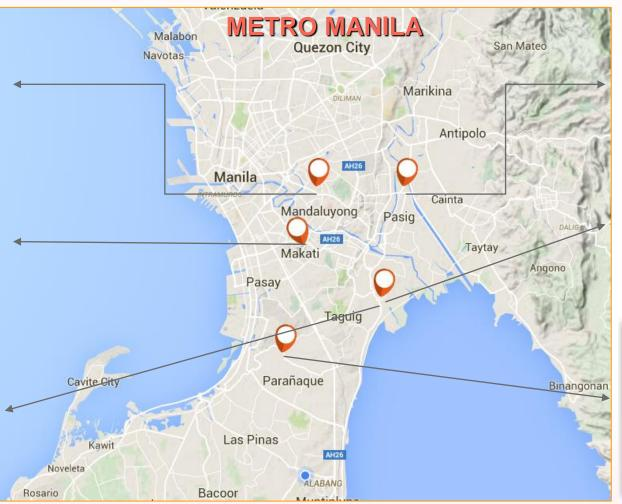
INFRASTRUCTURE ADVANTAGE

Lowest rental rates in the region; dedicated IT parks right in the center of business districts

















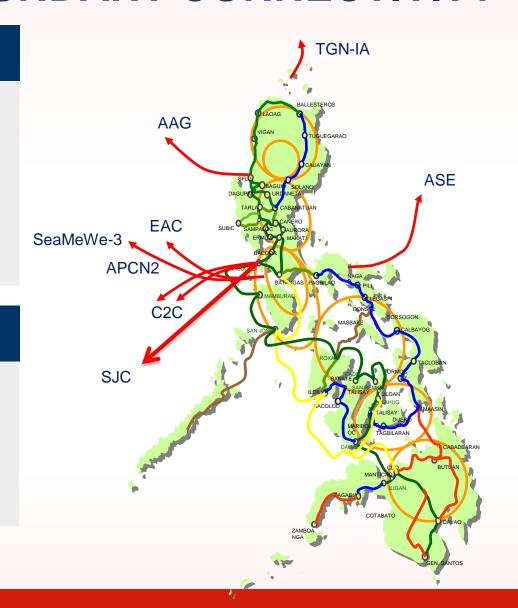
RELIABLE & REDUNDANT CONNECTIVITY

Transmission Backbone Networks

- PLDT Digital Fiber Optic Network (DFON)
- Globe Telecom Fiber Optic Backbone Network (FOBN)
- TelicPhil (BayanTel) Nationwide Digital Transmission Network (NDTN)

Cable Landing Stations

- Ballesteros, Cagayan
- Tanza, Cavite
- Nasugbu, Batangas
- Bauang, La Union
- Daet, Camarines Norte





THE NEXT WAVE CITIES

2012 Next Wave Cities

Centers of Excellence

- Metro Manila
- Metro Cebu
- Metro Clark
- Metro Bacolod

Next Wave Cities

- Baguio City
- ✓ Davao City
- ✓ Dumaguete
- ✓ Iloilo
- ✓ Lipa City
- ✓ Metro Bulacan
- ✓ Metro Cavite
- ✓ Metro Laguna
- ✓ Metro Naga
- ✓ Metro Rizal






GOVERNMENT INCENTIVES

INCENTIVE	BOI (Executive Order No. 226, as amended)	PEZA (Republic Act No. 7916, as amended)	CDC / SBMA (Republic Act No. 7227 – Bases Conversion Devt Authority)	
Income Tax Holiday (ITH)	4 – 6 years (max of 8 years)		 Exempted from all local and national taxes - value-added 	
ITH Bonus	3 years provided the firm	taxes, franchise taxes, en meets certain conditions and ad valorem taxes)		
Special Tax Rate of 5% on Gross Income		Special Tax Rate	e of 5% on Gross Income	
Importation of Capital Equipment, Spare Parts and Supplies	0% duty-free	Tax and Duty-Free		
Wharfage Dues and Export Tax, Duty, Impost and Fees	$\mathbf{F} \mathbf{A} \mathbf{D} \mathbf{D} \mathbf{D} \mathbf{D} \mathbf{D} \mathbf{D} \mathbf{D} D$		None	
Simplication of Customs Procedures	Available			
Employment of Foreign Nationals	 Foreign nationals may be employed in supervisory, technical or advisory positions within 5 years from a project's registration, extendible for limited periods. The positions of president, general manager, and treasurer or their equivalents, of foreign-owned registered firms may be retained by foreign nationals for a longer period. All foreign employees may bring with them their spouses and unmarried children under 21 years of age. 			



GOVERNMENT PARTNERSHIPS











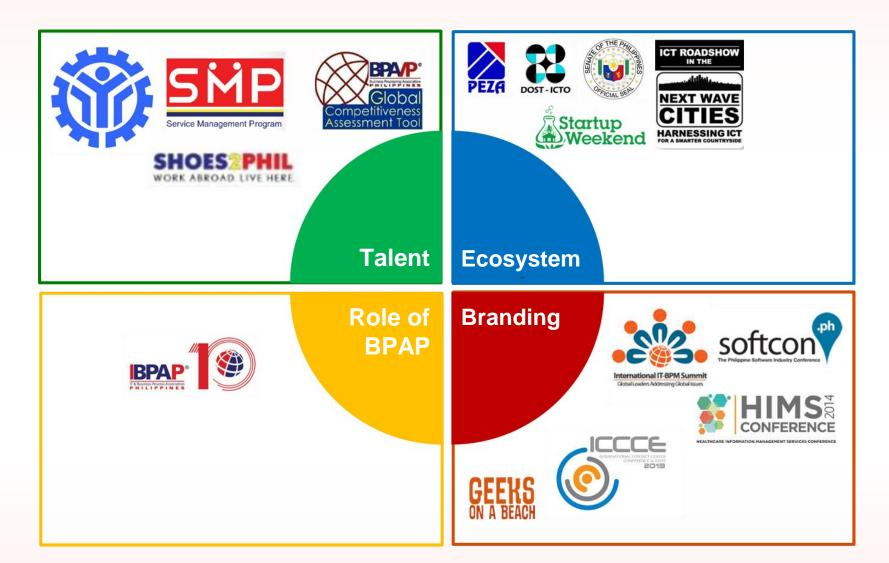








ACHIEVING THE VISION





INDUSTRY CHALLENGES



HIRE RATE

7-10%

- Middle Management Availability and Experience
- Niche Skills, ie Investment Banking
- Growth of Tourism Industry
- Change of Leadership in 2016
- Changing Policies and Regulations
- Growth outside Metro Manila
- Emergence of other Countries
- Rise of New Technologies
- Impact of ASEAN Integration



IBPAP INTERVENTIONS



Targets by end of Project: 685 Teachers trained in SMP 2,800 Teachers trained in Language Tracks 20,000 Students enrolled









Department of Finance



University of the Philippines Open University (UPOU)



Asian Institute of Management (AIM)



IBPAP INTERVENTIONS



BASIC SKILLS

- Learning Ability (Verbal and Numerical)
- English Proficiency
- Perceptual Speed and Accuracy
- Computer Literacy

BEHAVIORAL (SERVICE ORIENTATION)

- Communication
- Learning Orientation
- Courtesy
- Empathy
- Reliability
- Responsiveness

CONDUCTED ACROSS 3,000 AGENTS AND 20,000 STUDENTS



MAIN AREAS OF FOCUS

Buy factors	Key issues
Suitable and abundant talent	 Need to recruit over one million new people into the industry to reach 10% market share High percent of top talent in emerging areas outbound to other markets (e.g., nurses, engineering, accountants) Mismatch in location density between providers and labor. Smaller labor pools not tapped
Operational performance	 Wage pressures emerging, reflecting accelerating growth and lack of transparency on wages Competitiveness relative to established players (e.g., India) and emerging players (e.g., Vietnam) at-risk Wage appear to be growing faster than billing rates, creating imperatives for operational excellence, scale and migration to high value services
Quality infrastructure	 Availability emerging as major issue NCR rental space only available to reach 68% of revenue target Given market uncertainty, facilities being built only on commitment, slowing time-to-market Rental rates rising sharply in Makati Central Business District
Conducive business environment	 Need to ensure that current incentive regime continues to sustain competitiveness Most locators concentrated in NCR; other cities may not be O&O-ready Under resourced industry association Good investor support in pre-investment phase; potential to improve in execution phase
Risk perception	Persistent issues around critical risk factors that affect outsourcing decision (e.g., IP protection, data privacy)





2015 IT-BPM Revenue Forecast

Target is \$ 25 billion in 2016



1 9 Million

2015 Direct Employment Forecast

Target is \$ 1.3M in 2016 Accounting for 9% of the GDP



Thank you

